
Figure 4. Interpreted CDP-stacked seismic sections from (a) Wilson Road (southern portion), (b) Wilson Road (northern portion), and (c) Rice Park. Synthetic seismograms from sonic and density logs in the vent wells are shown in dark blue. Natural gamma ray logs are shown in green.




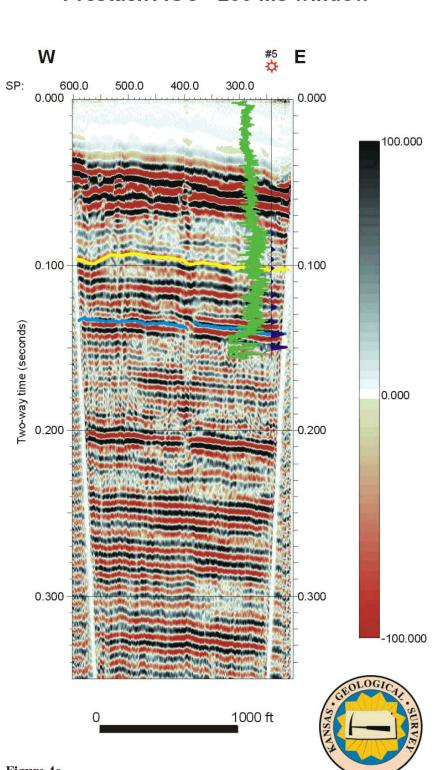


Figure 4b.



**Rice Park** Prestack AGC - 200 ms window

Figure 4c.